CATHOLIC JUNIOR COLLEGE PRELIMINARY EXAMINATION 2008

 GEOGRAPHY
 9730/01

 Higher 2
 08 September 2008

 08 Oseptember 2008
 0800 – 1100 hrs

 3 hours
 3 hours

INSERT

| READ THESE INSTRUCTIONS FIRST |
|--|
| This Insert contains all the Figures referred to in the questions. |
| |
| |
| |
| |
| |
| |
| |
| |
| |
| |
| |
| |
| |
| |
| |
| |
| |

This document consists of 5 printed pages

Table 1 for Question 1

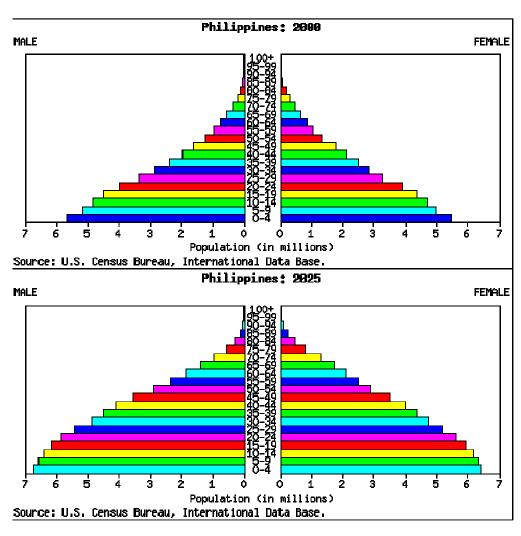
Human Development Index (HDI) in 2005 for 15 countries

| Country | HDI |
|--------------------|-------|
| Japan | 0.953 |
| United Kingdom | 0.946 |
| Saudi Arabia | 0.812 |
| Malaysia | 0.811 |
| Brazil | 0.8 |
| Thailand | 0.781 |
| Dominican Republic | 0.779 |
| Turkey | 0.775 |
| South Africa | 0.674 |
| India | 0.619 |
| Nigeria | 0.47 |
| Malawi | 0.437 |
| Chad | 0.388 |
| Mali | 0.38 |
| Guinea-Bissau | 0.374 |

Source: Human Development Report 2007/2008

Figure 1A, 1B and 1C for Question 2

Age-sex structure of the Philippines in 2000, 2025 and 2050



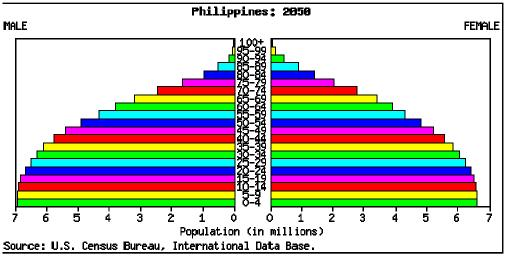
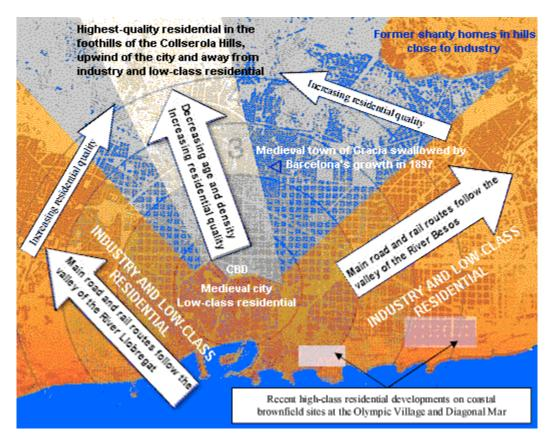


Figure 2 for Question 3

Land-use Map of Barcelona



Source: Unknown

Figure 3 for Question 4

Population Growth of 13 Fastest Growing Urban Areas from 2006 to 2020

| Rank | City/Urban area | Country | Average annual growth 2006 to 2020, in % |
|------|-----------------|-------------|--|
| 1 | Beihai | China | 10.58 |
| 2 | Ghaziabad | India | 5.20 |
| 3 | Sana'a | Yemen | 5.00 |
| 4 | Surat | India | 4.99 |
| 5 | Kabul | Afghanistan | 4.74 |
| 6 | Bamako | Mali | 4.45 |
| 7 | Lagos | Nigeria | 4.44 |
| 8 | Faridabad | India | 4.44 |
| 9 | Dar es Salaam | Tanzania | 4.39 |
| 10 | Chittagong | Bangladesh | 4.29 |
| 30 | Las Vegas | USA | 3.45 |
| 76 | Austin | USA | 2.69 |
| 78 | Atlanta | USA | 2.64 |

Source: City Mayors: World's Fastest Growing Urban Areas